



Bravia mobil – Life is a journey. Enjoy the ride.

Travel makes one modest. You see what a tiny place you occupy in the world.

Gustave Flaubert

We are a family company with 30 years of tradition building high-quality furniture. Our goal has always been top quality, and we continue that in the durability of our products and the excellent furnishings of Bravia camper vans. We use topnotch materials including solid wood detailing and all devices are from well-known European manufacturers like Truma, Dometic and Thetford. Thus all the elements and furniture in our camper vans are reliable, practical, damage-resistant and perfectly stylish; we are sure that you will own our camper van for a very long time.




Bravia camper vans are designed to offer all the necessary comforts in your travels, whether a trip to chilly mountains or a trip to the warm Mediterranean beaches. They are built on the chassis of a Peugeot Traveller, a Peugeot Boxer or a Mercedes Benz Sprinter.

The models we offer are:

- Swan 495
- Swan 599
- Swan 599 Edition 30
- Swan 599 Trend
- Swan 636
- Swan 699

Customers can also choose from a wide variety of optional extras: awning, SAT, TV, solar panels, air conditioning, bike carrier, navigational system, additional sound system ...







599 TREND

Opportunities are like sunrises – if you don't wake up on time, you miss them. To make your travels carefree and enable you to search for new opportunities as well as paths to places you haven't seen before, we created the 599 Trend model. With it we wanted to come closer to young travellers and contemporary interior design trends. It is distinguished by all the characteristics of our motorhomes, since we have preserved the highest quality of interior appliances and equipment, while the lines have been simplified and the space lightened up with the selection of materials in light, bright colours.

May your days shine by catching sunrises and the 599 Trend!

10 - 0 - 0

3 3 1.10

....



SWAN 599 Edition 30

Π

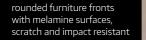
TE: 182

LIVING ROOM

-30

When designing the living space we aimed to replicate the comfort of your home's living room but at the same time have a flexible, multi-purpose space. There is upholstered seating and a movable table that can be adjusted for various purposes. Our four-person dining table is made possible by two swiveling front seats. The upholstered bench can be made into an additional bed.

optional



exposed hard wood curves, in the colour of the decor highly advanced seat cushioning with selected resistant fabrics anatomically designed and comfortable driver and passenger seats

Sel En

Corian bathroom washbasin and shelves Frank

upholstery in high-quality imitation leather the possibility to install an airconditioning unit in the sleeping area, instead of a skylight

dimming of the cabin area

100

the possibility to stack or lengthen table surfaces

144

additional ambient light

SWAN 636



KITCHEN

The kitchen area is located next to the side doors and is accessible from all sides. The vertical sliding window allows you to serve food directly from the camper van. The kitchen includes two gas burners, kitchen sink with running water, refrigerator and workspace for food preparation. Built-in are quality appliances from well-known manufacturer (Dometic Smev). There is a lot of space under the kitchen block and above the cooking area for kitchen utensils and food.

heating with a TRUMA CP+

6

a waste water tank underneath the vehicle (95 l)

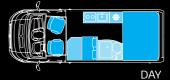
EU TRAVELS

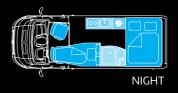
a fresh water tank under the bench seat (105 l)

BATHROOM

Even though it is a small space the bathroom includes everything for your personal hygiene. The shower area is combined with a swiveling Thetford toilet. Above the sink is plenty of space to store your personal items.

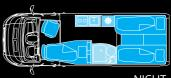
SWAN 599



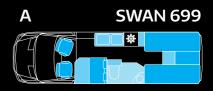


SWAN 636





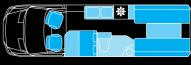
NIGHT



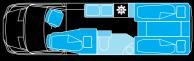


NIGHT

В



DAY



NIGHT

SLEEPING AREA


SWAN 599 is a travelling unit which measures a little more than 10m² and offers all the comforts of home: kitchen, bathroom with shower and toilet, living room, bedroom and plenty of space for your luggage and sports equipment. The spacious sleeping area includes a builtin double bed (1940x1400 mm) which is the ideal place for resting, reading a book, browsing the internet or watching television on rainy days. Under the roomy storage area accessible from inside and outside with a removable wooden partition.

With a practical layout of the space, our SWAN camper vans are suitable for two, three or four member families.



SWAN 636

Nighttime is an important part of the day. If you want even more sleeping comfort, the Swan 636 is for you. The front part of the vehicle is the same as the Swan 599 model, but the rear section has been designed to be able to have two separate beds or one double bed.





YOUR LIFE, YOUR SWAN 495!

We have taken complete advantage of the benefits that the Peugeot Traveller offers. This nimble little vehicle is suitable for everyday use, seats up to 7, while at the weekends it can change into a motorhome for 4 people. It offers sleeping facilities for 4: 2 in the living area on the bench seat, which changes into a comfortable bed, as well as 2 in the pop-up roof (SCA). It can easily navigate the narrowest parts of old town centres in big cities or take you to the most secluded nooks in the countryside. Its height at 1.99m allows you access into any multi-storey carpark.

The modular design of the vehicle makes it possible to use a kitchen unit in the interior of the vehicle: two gas burners, a sink and a 16 l refrigerator. If you wish, you can move the entire kitchen unit out of the vehicle and cook out-of-doors.

LED lighting along with a dimming function and additional heating via a Webasto heating system provide for a homely atmosphere.

The vehicle is on offer with a manual (120HP or 150HP) or automatic gearbox (180HP) and offers the comfort of a passenger car with all modern options.



SWAN 599 Trend

Better to see something once than hear about it a thousand times.

SWAN 599 EDITION 30

There are miles and miles ahead of you that you won't stop in.

Sometimes your route is easy and full of beauty, sometimes it's fast and exciting, sometimes you have to decide which direction to go at a crossroads. Sometimes you will choose a bold path. When you do, you will experience something the average traveler only dreams about.

Your constant companion on the road will be our Swan 599 edition 30 – for the ones who dare! We are celebrating more than 30 years of success with this camper van.







Man cannot discover new oceans unless he has the courage to lose sight of the shore.

Andre Gide

SWAN 699

The Mercedes Benz Sprinter is the most prestigious model of Bravia camper vans. We designed it with our most demanding customers in mind, to enable you to have an even higher standard of comfort and reliability on your travels.

If you travel alone or with others and offer hospitality to friends along the way, we offer another table in the rear section where you can invite up to six people. The model without a table has a similar floor plan as the Swan 636. If the journey is as important to you as the destination, you will be very satisfied with our Mercedes Benz Sprinter model.



SWAN 599, 599 E30, TREND

SWAN 636

	L3H2			L4H	L4H2	
Basic vehicle PEUGEOT BOXER		2.2 HDI 88kW/120HP	2.2 HDI 103kW/140HP	2.2 HDI 121kW/165HP	2.2 HDI 103kW/140HP	2.2 HDI 121kW/165HP
dimensions (mm)	length	5.998	5.998	5.998	6.363	6.363
	total height	2.590	2.590	2.590	2.590	2.590
	total width	2.050	2.050	2.050	2.050	2.050
	wheel base	4.035	4.035	4.035	4.035	4.035
	interior height	1.890	1.890	1.890	1.890	1.890
weight (kg)	vehicle weight	2.810	2.830	2.830	2.940	2.940
	maximum vehicle weight	3300 / 3500	3300 / 3500	3300 / 3500	3.500	3.500
	weight of trailer with brake	2.500	2.500	2.500	3.000	3.000
	weight of trailer without brake	750	750	750	750	750
driven wheels		front	front	front	front	front
gears	6+1	·	·	•		•
tyre size	215/70 R15	•	•	•		
	225/70 R15					
	215/75 R16					·
fuel tank (l)		90	90	90	90	90
number of passengers		4	4	4	4	4

INTERIOR EQUIPMENT		SWAN 599	SWAN 636
		L3H2	L4H2
number of beds		2+1	2+2
bed size (cm)	rear	196/140	191/80
			182/80
	front	180/90	180/90
appliances and devices	electric installation 12V / 220V	•	•
	battery 12V / 70Ah	•	•
	gas installation propane/butane - 2 bottles (2x11kg)	•	•
	refrigerator (220V / 12V), * 85 l / *** 5l	•	•
	combined air / water heater: Truma Combi 4	•	•
	capacity of water heater 10l	•	
	gas cooker: 2 burners	•	
	cassette toilet: Thetford	•	•
fresh water tank		105 l	105 l
waste water tank		94	94 l

COLOUR PALLETE / PEUGEOT BOXER



Mercedes-Benz

SWAN 699

Basic vehicle MERCEDES SPRINTER		314 CDI 105kW/143PS	316 CDI 120kW/163PS	319CDI 140kW/190PS
dimensions (mm)	length	6.967	6.967	6.967
	total height	2.616	2.616	2.616
	total width	2.020	2.020	2.020
	wheel base	4.325	4.325	4.325
	interior height	1.900	1.900	1.900
weight (kg)	vehicle weight	3.020	3.040	3.130
	maximum vehicle weight	3.500	3.500	3.500
driven wheels		rear	rear	rear
gears	6+1	• /auto	• /auto	• /auto
tyre size	235/65 R16	•	•	•
	235/60 R17	•	·	•
fuel tank (I)		75	75	75
number of passengers		4	4	4

He who would travel happily must travel light.

Antoine de St. Exupery

INTERIOR EQUIPMENT

SWAN 699

number of beds		2+2	
bed size (cm)	rear	200/1760	
	front	170/90	
appliances and devices	electric installation 12V / 220V	•	
	battery AGM 12V / 70Ah	•	
	gas installation propane/butane - 2 bottles (2x6kg)		
	refrigerator (220V / 12V), * 85 l / *** 5l		
	combined air / water heater: Truma Combi 4	•	
	capacity of water heater 10l		
	gas cooker: 2 burners	•	
	cassette toilet: Thetford	•	
fresh water tank		85 I	
waste water tank		801	

COLOUR PALLETE / MERCEDES SPRINTER










UNIKLEUR



Jupiter Red





Blue Gray

Deep Black

Arctic White

METALLIC

Cavansit Blue

Tenorite Gray

Obsidian Black Selenite Grey

Iridium Silver

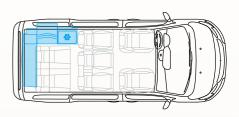


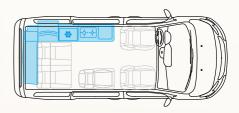


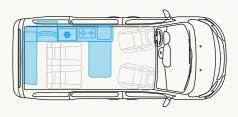


SWAN 495

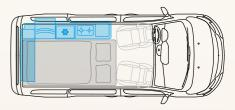
Basic vehicle PEUGEOT TRAVELLER L	2	EURO 6.2 88kW/120HP/1.5	EURO 6.2 110kW/150HP/2.0	EURO 6.2 130kW/176HP/2.0
dimensions (mm)	length	4.956	4.956	4.956
	total height	1.990	1.990	1.990
	total width	1.920	1.920	1.920
	wheel base	2.925	2.925	2.925
	interior height	1.340	1.340	1.340
	maximum vehicle weight	2680 - 2830	2740 - 3100	2770 - 3000
driven wheels		front	front	front
gearbox		6 - manual	6 - manual	8 - automatic
tyre size	215/60 R17	•	•	
	225/55 R17	•	•	•
fuel tank (I)		70	70	70
number of passengers		4-7	4-7	4-7

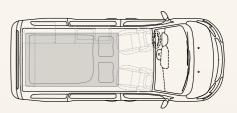






INTERIOR EQUIPMENT		SWAN 495	
number of beds		4	
bed size (cm)	pop-up roof	100/195	
	sleeping bench	100/190	
appliances and devices	electric installation 12V / 220V	•	
	battery 12V / 95Ah	•	
	gas installation propane/butane - 1 bottle	•	
	refrigerator (12V / 220V), 16l	·	
	gas cooker: 2 burners	•	
fresh water tank		10 l, 25 l	
waste water tank		10 l	





COLOUR PALLETE / PEUGEOT TRAVELLER L2



Bianca White

METALLIC



Dragoon Blue



Black







X

PEUGEOT

Aluminium

Nimbus Gray

Platinum Gray

Amber Red

Rich Oak

Take only memories, leave only footprints. Chief Seattle

ing



I

bravia





Bravia mobil d.o.o. Vavta vas 36 8351 Straža Slovenia

Tel.: +386 7 30 84 801 Fax.: +386 7 30 84 108 info@bravia-mobil.com www.bravia-mobil.com

Images may show alternative designs or special equipment at additional cost. Technical changes and printing errors may occur.